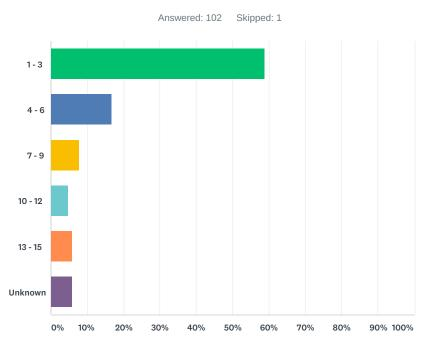
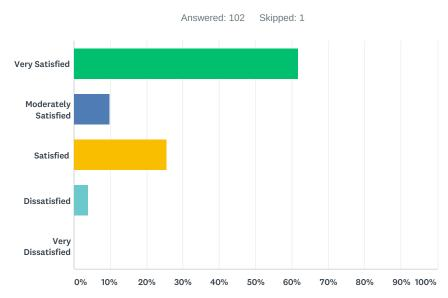
Q1 How many times have you or your institution attended the Institute as a Recruiter?



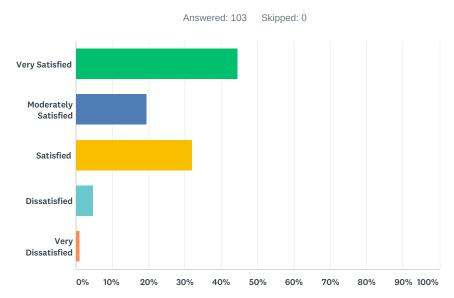
ANSWER CHOICES	RESPONSES	
1 - 3	58.82%	60
4 - 6	16.67%	17
7 - 9	7.84%	8
10 - 12	4.90%	5
13 - 15	5.88%	6
Unknown	5.88%	6
Total Respondents: 102		

Q2 Please indicate your level of satisfaction with the registration process and communications you received regarding your attendance and participation in the 2019 Institute.



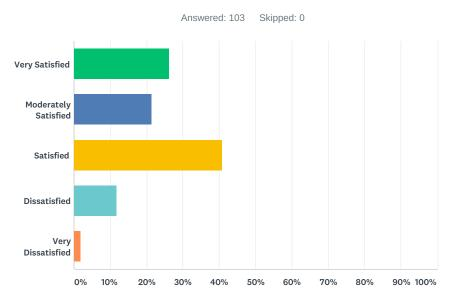
ANSWER CHOICES	RESPONSES	
Very Satisfied	61.76%	63
Moderately Satisfied	9.80%	10
Satisfied	25.49%	26
Dissatisfied	3.92%	4
Very Dissatisfied	0.00%	0
Total Respondents: 102		

Q3 Please indicate your level of satisfaction with the space that was designated for recruiters.



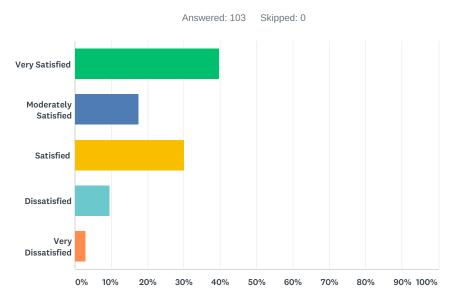
ANSWER CHOICES	RESPONSES	
Very Satisfied	44.66%	46
Moderately Satisfied	19.42%	20
Satisfied	32.04%	33
Dissatisfied	4.85%	5
Very Dissatisfied	0.97%	1
Total Respondents: 103		

Q4 How satisfied were you with the number of students that you interacted with during the Institute.



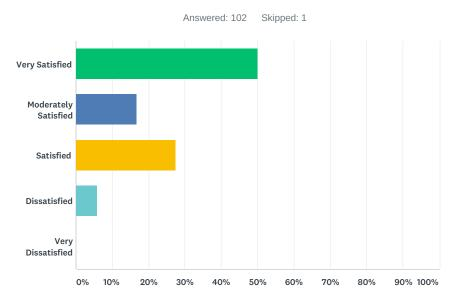
ANSWER CHOICES	RESPONSES	
Very Satisfied	26.21%	27
Moderately Satisfied	21.36%	22
Satisfied	40.78%	42
Dissatisfied	11.65%	12
Very Dissatisfied	1.94%	2
Total Respondents: 103		

Q5 Please indicate your level of satisfaction with the amount of time that was allocated for you to interact with students.



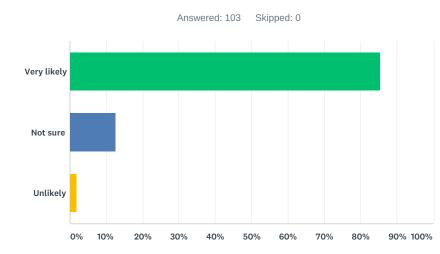
ANSWER CHOICES	RESPONSES	
Very Satisfied	39.81%	41
Moderately Satisfied	17.48%	18
Satisfied	30.10%	31
Dissatisfied	9.71%	10
Very Dissatisfied	2.91%	3
Total Respondents: 103		

Q6 Please indicate your overall level of satisfaction with the Recruitment Event at the Institute.



ANSWER CHOICES	RESPONSES	
Very Satisfied	50.00%	51
Moderately Satisfied	16.67%	17
Satisfied	27.45%	28
Dissatisfied	5.88%	6
Very Dissatisfied	0.00%	0
Total Respondents: 102		

Q7 Based on your experiences, at the 2019 Institute how likely are you to recommend that your institution should plan to attend future Institutes?



ANSWER CHOICES	RESPONSES	
Very likely	85.44%	88
Not sure	12.62%	13
Unlikely	1.94%	2
Total Respondents: 103		

Q8 Please provide additional comments.

Answered: 62 Skipped: 41